#### The End of the Stock Market?

After the really bad first 6 months, of this year, the Stock Market (July-August 2022) had some steam and a rebound for investors. President Joe Biden boldly announced there is "no inflation", when of course, there were clear indications the country was experiencing inflation. On Monday, August 29, 2022, Federal Reserve Board Chairman J. Powell announced the Feds will rethink interest rate and recession probabilities. This of course caused the stock market sell off on Monday and Tuesday.

But where does the stock market really stand? Is there going to be a crash this year or next year? The Kerry Theory, <a href="www.kerrytheory.com">www.kerrytheory.com</a> has spent countless hours searching for patterns that continually repeat themselves and cause the same conditions to occur.

How do we know if there are set-patterns for everything, or is just everything happening at random? Plants, animals, geological processes, the weather, physics (matter and energy) have clear set-patterns. When a pattern occurs you document it, and when it occurs again, and you have the exact same outcome, it may become important. When the pattern continually produces the same outcome, you now have a theory. Welcome to the Kerry Theory. The planets in our Universe have many purposes including producing certain influences.

Mars is an energy source which produces either great benefit or destructiveness depending on the angles to certain locations. For example, transiting Moon and natal Mars when transiting in the same SIGN, within 3.5-degs of each other, causes panic, frenzy, madness, and extreme emotions when connected by aspect 90 or 180-degree angle to some outer planet. Do these planets work together enough of the time which would enable us to determine the extreme highs and lows? This document will show this is the case with the Stock Market.

It seems when something cannot be explained, brilliant people say it was just a coincidence. Well below is another remarkable coincidence! You tell me what are the odds? The documented dates below are not made up to show the "Kerry Theory" is operating; this is documented history, you can look up the dates yourself!

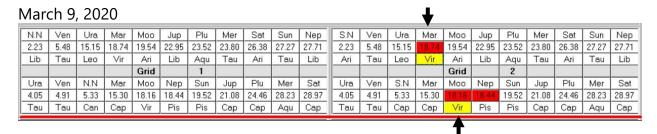
**October 28, 1929**, Black Monday, the **Stock Market crash** begins. Notice transiting Moon 18 **Virgo**, natal Mars 18 **Virgo**, or sharing the same SIGN, and both natal Mars and transiting Moon are 90-degs to transiting Jupiter and within 3.5-degs of each other. Jupiter rules over investments, banking, financial matters and large-scale situations.

On (	Octo	ber	28,	192	9, oı	Bla	ck N	1on	day.					$\downarrow$							
N.N	Ven	Ura	Mar	Moo	Jup	Plu	Mer	Sat	Sun	Nep	S.N	Ven	Ura	Mar	Moo	Jup	Plu	Mer	Sat	Sun	Nep
2.23	5.45	15.15	18.74	19.28	22.95	23.52	23.81	26.37	27.25	27.71	2.23	5.45	15.15	18.74	19.28	22.95	23.52	23.81	26.37	27.25	27.71
Lib	Tau	Leo	Vir	Ari	Lib	Aqu	Tau	Ari	Tau	Lib	Ari	Tau	Leo	Vir	Ari	Lib	Aqu	Tau	Ari	Tau	Lib
				Grid		1									Grid		2				
Nep	Sun	Ura	Ven	N.N	Mar	Jup	Moo	Mer	Plu	Sat	Nep	Sun	Ura	Ven	S.N	Mar	Jup	Moo	Mer	Plu	Sat
3.17	4.69	8.41	10.38	12.20	15.18	15.51	16.88	17.48	19.62	26.71	3.17	4.69	8.41	10.38	12.20	15.18	15.51	16.88	17.48	19.62	26.71
Vir	Sco	Ari	Lib	Tau	Sco	Gem	Vir	Lib	Can	Sag	Vir	Sco	Ari	Lib	Sco	Sco	Gem	Vir	Lib	Can	Sag

**October 19, 1987,** biggest percentage **loss 22.61%** since the Stock Market Crash of 1929. Again, transiting Moon 18 **Virgo**, natal Mars 18 **Virgo**, or sharing the same SIGN, and both natal Mars and transiting Moon are 90-degs to transiting Saturn and within 3.5-degs of this outer planet. Saturn restricts, or obstructs causing losses. In the NYSE natal chart natal Jupiter, investments, banking, financial matters, is 180-degs to natal Saturn.

Octo	ber	19,	198	7										+							
N.N	Ven	Ura	Mar	Moo	Jup	Plu	Mer	Sat	Sun	Nep	S.N	Ven	Ura.	Mar	Moo	Jup	Plu	Mer	Sat	Sun	Nep
2.23	5.48	15.15	18.74	19.54	22.95	23.52	23.80	26.38	27.27	27.71	2.23	5.48	15.15	18 74	19.54	22.95	23.52	23.80	26.38	27.27	27.71
Lib	Tau	Leo	Vir	Ari	Lib	Aqu	Tau	Ari	Tau	Lib	Ari	Tau	Leo	Vir	Ari	Lib	Aqu	Tau	Ari	Tau	Lib
				Grid		1									Grid		2				
N.N	Nep	Mar	Plu	Ven	Mer	Sat	Moo	Ura	Jup	Sun	S.N	Nep	Mar	Plu	Ven	Mer	Sat	Moo	Ura	Jup	Sun
2.32	5.51	6.94	9.33	10.88	12.65	17.39	18.95	23.68	24.54	25.67	2.32	5.51	6.94	9.33	10.88	12.65	17.39	18.95	23.68	24.54	25.67
Ari	Сар	Lib	Sco	Sco	Sco	Sag	Vir	Sag	Ari	Lib	Lib	Сар	Lib	Sco	Sco	Sco	Sag	Vir	Sag	Ari	Lib
Y																		_			

**March 9 to 16, 2020**, largest loss to date, since October 19, 1987, or **37% of value**; Again, transiting Moon 18 **Virgo**, natal Mars 18 **Virgo**, or sharing the same SIGN, and natal Mars and transiting Moon are 90-degs to transiting Neptune and within 3.5-degs of that outer planet. Neptune's influence when "negative" brings uncertainty, situations that are never clear or even understandable.



On March 16, (Monday) 2020, the NYSE lost 2,997.10 or -12.93 percent of its value in just one day; the market was suspended several times. What caused such a collapse to happened occurred the day before actually on Sunday, March 15.

This day, March 15, was a turning point in American history as the CDC told the public of the new emergency health guidelines; New York City shut down America's largest school district; restaurants across the nation closed, **normal life came to a halt** and everyone was beginning to brace for the COVID virus. However, something else was also occurring timing wise in our universe; the alignment of the planets telling us the Stock Market was going to take another hit. Transiting Moon 90-degs natal Mars and both natal Mars and transiting Moon "negative" by angle to transiting Neptune.

Marc	ch 1	5, 20	020											<b>\</b>							- 11
N.N	Ven	Ura	Mar	Moo	Jup	Plu	Mer	Sat	Sun	Nep	S.N	Ven	Ura	Mar	Moo	Jup	Plu	Mer	Sat	Sun	Nep
2.23	5.48	15.15	18.74	19.54	22.95	23.52	23.80	26.38	27.27	27.71	2.23	5.48	15.15	18.74	19 54	22.95	23.52	23.80	26.38	27.27	27.71
Lib	Tau	Leo	Vir	Ari	Lib	Aqu	Tau	Ari	Tau	Lib	Ari	Tau	Leo	Vir	Ari	Lib	Aqu	Tau	Ari	Tau	Lib
				Grid		1									Grid		2				
Ura	N.N	Ven	Nep	Moo	Mar	Jup	Plu	Sun	Sat	Mer	Ura	S.N	Ven	Nep	Moo	Mar	Jup	Plu	Sun	Sat	Mer
4.34	4.64	11.50	18.67	19.03	19.60	22.10	24.59	25.72	29.50	29.75	4.34	4.64	11.50	18.67	19.03	19.60	22.10	24.59	25.72	29.50	29.75
Tau	Can	Tau	Pis	Sag	Cap	Cap	Cap	Pis	Cap	Aqu	Tau	Cap	Tau	Pis	Sag	Cap	Cap	Cap	Pis	Cap	Aqu

**Coincidence or is there a connection?** The Moon and Mars sharing the same SIGN or aspecting 120 or 90 or 180-degs is more than a coincidence. Moon and Mars obviously plays an important role of stirring up emotions, which leads to a frenzy, a panic nature, when they have "negative" aspects. The transiting Moon is in the sign of Virgo 12 times each year, but not often within 3.5-degs of either Jupiter, Saturn or Neptune when these planets are in Gemini, Sagittarius, or Pisces and a 90 or 180-degree angle. Why are Jupiter, Saturn and Neptune in either Gemini, Sagittarius, or Pisces important?

The beginning date of the New York Stock Exchange was May, 17, 1792, and it is this date which tells us what planets were "positive" and "negative" during that time period. Positive side to the left colored in green, negative side to the right colored in red. Astrology has been considered for entertainment only; not an exact science like astronomy. But what is astronomy? It's a science that seeks to explain what we observe in the Universe. This is what astrology has been trying to do for centuries but with little success due to no actual rules. Well we have rules now. We are beginning to see **factual evidence** that the arrangement of the ever-moving planets affects plants, animals, humans, geological processes, the weather and so forth.

## May 17, 1792

-																					
N.N	Ven	Ura	Mar	Moo	Jup	Plu	Mer	Sat	Sun	Nep	S.N	Ven	Ura	Mar	Moo	Jup	Plu	Mer	Sat	Sun	Nep
2.23	5.48	15.15	18.74	19.54	22.95	23.52	23.80	26.38	27.27	27.71	2.23	5.48	15.15	18.74	19.54	22.95	23.52	23.80	26.38	27.27	27.71
Lib	Tau	Leo	Vir	Ari	Lib	Aqu	Tau	Ari	Tau	Lib	Ari	Tau	Leo	Vir	Ari	Lib	Aqu	Tau	Ari	Tau	Lib

When you look above at the chart, you see Uranus is colored green because the natal Moon and Uranus are 120-degs. Saturn is colored yellow because Saturn shares the same SIGN as the natal Moon, which means it can be either "positive" or "negative"; planets in the same SIGN only need direction for the energy to flow and they get this by the 120-degs "positive" aspect or the 90 or 180-degs "negative" aspects, being in the same SIGN is just like wiring that needs a connection. On the QUAD side ("negative" side), you see the Moon was 180-degs Jupiter and Neptune with Saturn being in the same SIGN as the natal Moon. Natal Venus might also be in the same SIGN as natal Moon but since the exact time is unknown this natal planet was deleted from the initial examination.

Only fast-moving planets can cause an event to occur, and in the NYSE chart, you now need to know which fast moving planets are important. Natal Mars is without question the strongest natal inner planet. Why? Natal Mars is 120-degs to Mercury and the Sun or increasing their strength.

May 17, 1792

N.N	Ven	Ura	Mar	Moo	Jup	Plu	Mer	Sat	Sun	Nep	S.N	Ven	Ura	Mar	Moo	Jup	Plu	Mer	Sat	Sun	Nep
2.23	5.48	15.15	18.74	19.54	22.95	23.52	23.80	26.38	27.27	27.71	2.23	5.48	15.15	18.74	19.54	22.95	23.52	23.80	26.38	27.27	27.71
Lib	Tau	Leo	Vir	Ari	Lib	Aqu	Tau	Ari	Tau	Lib	Ari	Tau	Leo	Vir	Ari	Lib	Aqu	Tau	Ari	Tau	Lib
																2	_				-

Mars gives you the get-up-and-go to accomplish. It fires up the spirit, makes one competitive, industrious, and determined to succeed.

You've already seen above the three biggest stock market crashes and both Mars and the Moon were involved because they both directly connected "negative" to the same outer planet. Let's also see the biggest stock gains; or Moon, Uranus, Saturn united by "positive" aspects. Be aware this is just one pattern we are examining; research has shown us there are several patterns operating within the NYSE.

On December 26, 2018, the day after Christmas, the stock market went up 1,080 points (**biggest point gain in history until March 24, 2020**). Remember the TRIP side (left side) has the Moon 120-degs Uranus, and Saturn in the same SIGN as the natal Moon?

### May 17, 1792

N.N	Ven	Ura	Mar	Moo	Jup	Plu	Mer	Sat	Sun	Nep	S.N	Ven	Ura	Mar	Моо	Jup	Plu	Mer	Sat	Sun	Nep
2.23	5.48	15.15	18.74	19.54	22.95	23.52	23.80	26.38	27.27	27.71	2.23	5.48	15.15	18.74	19.54	22.95	23.52	23.80	26.38	27.27	27.71
Lib	Tau	Leo	Vir	Ari	Lib	Aqu	Tau	Ari	Tau	Lib	Ari	Tau	Leo	Vir	Ari	Lib	Aqu	Tau	Ari	Tau	Lib

Look below, transiting Mercury was 16.13-degs of Sagittarius or within 3.41-degs of a **120-degs aspect** to the natal Moon position, or "positive" energy; since you are looking at "positive" energy you only examine the TRIP side.

# December 26, 2018

N.N	Ven	Ura	Mar	Моо	Jup	Plu	Mer	Sat	Sun	Nep	S.N	Ven	Ura	Mar	Moo	Jup	Plu	Mer	Sat	Sun	Nep
2.23	5.48	15.15	18.74	19.54	22.95	23.52	23.80	26.38	27.27	27.71	2.23	5.48	15.15	18.74	19.54	22.95	23.52	23.80	26.38	27.27	27.71
Lib	Tau	Leo	Vir	Ari	Lib	Aqu	Tau	Ari	Tau	Lib	Ari	Tau	Leo	Vir	Ari	Lib	Aqu	Tau	Ari	Tau	Lib
				Grid		1									Grid		2				
Sun	Jup	Sat	Nep	Mer	Ven	Plu	Mar	N.N	Moo	Ura	Sun	Jup	Sat	Nep	Mer	Ven	Plu	Mar	S.N	Moo	Ura
4.76	10.63	10.74	13.98	16.13	18.33	20.41	26.32	26.88	27.98	28.66	4.76	10.63	10.74	13.98	16.13	18.33	20.41	26.32	26.88	27.98	28.66
Cap	Sag	Сар	Pis	Sag	Sco	Cap	Pis	Can	Leo	Ari	Cap	Sag	Cap	Pis	Sag	Sco	Cap	Pis	Cap	Leo	Ari



Looking below, you will see transiting Moon was 120-degs to both transiting Uranus and natal Saturn. Transiting Mercury was 120-degs natal Uranus along with the natal Moon 120-degs natal Uranus.

# December 26, 2018



N.N	Ven	Ura	Mar	Moo	Jup	Plu	Mer	Sat	Sun	Nep	S.N	Ven	Ura	Mar	Moo	Jup	Plu	Mer	Sat	Sun	Nep
2.23	5.48	15.15	18.74	19.54	22.95	23.52	23.80	26.38	27.27	27.71	2.23	5.48	15.15	18.74	19.54	22.95	23.52	23.80	26.38	27.27	27.71
Lib	Tau	Leo	Vir	Ari	Lib	Aqu	Tau	Ari	Tau	Lib	Ari	Tau	Leo	Vir	Ari	Lib	Aqu	Tau	Ari	Tau	Lib
				Grid		1									Grid		2				
Sun	Jup	Sat	Nep	Mer	Ven	Plu	Mar	N.N	Moo	Ura	Sun	Jup	Sat	Nep	Mer	Ven	Plu	Mar	S.N	Moo	Ura.
4.76	10.63	10.74	13.98	16.13	18.33	20.41	26.32	26.88	27.98	28.66	4.76	10.63	10.74	13.98	16.13	18.33	20.41	26.32	26.88	27.98	28.66
Cap	Sag	Cap	Pis	Sag	Sco	Cap	Pis	Can	Leo	Ari	Cap	Sag	Cap	Pis	Sag	Sco	Cap	Pis	Cap	Leo	Ari



On **January 4, 2019**, the DOW went up 746.94 points in one day. Notice Moon and Mercury share the same SIGN and are within 3.5-degs of each other or just waiting for the direction for the energy to flow.

### January 4, 2019

N.N	Ven	Ura	Mar	Moo	Jup	Plu	Mer	Sat	Sun	Nep	S.N	Ven	Ura	Mar	Moo	Jup	Plu	Mer	Sat	Sun	Nep
2.23	5.48	15.15	18.74	19.54	22.95	23.52	23.80	26.38	27.27	27.71	2.23	5.48	15.15	18.74	19.54	22.95	23.52	23.80	26.38	27.27	27.71
Lib	Tau	Leo	Vir	Ari	Lib	Aqu	Tau	Ari	Tau	Lib	Ari	Tau	Leo	Vir	Ari	Lib	Aqu	Tau	Ari	Tau	Lib
				Grid		1									Grid		2				
Mar	Sat	Jup	Sun	Nep	Plu	N.N	Ven	Moo	Ura	Mer	Mar	Sat	Jup	Sun	Nep	Plu	S.N	Ven	Moo	Ura	Mer
2.36	11.80	12.52	13.93	14.16	20.71	26.75	27.08	27.75	28.60	29.18	2.36	11.80	12.52	13.93	14.16	20.71	26.75	27.08	27.75	28.60	29.18
Ari	Cap	Sag	Cap	Pis	Cap	Can	Sco	Sag	Ari	Sag	Ari	Cap	Sag	Cap	Pis	Cap	Cap	Sco	Sag	Ari	Sag

And, just like magic these 120-degree aspects appear; transiting Moon 120-degs natal Saturn and 120-degs transiting Uranus; and transiting Mercury 120-degs transiting Uranus and 120-degs natal Saturn.

# January 4, 2019

-											7										
N.N	Ven	Ura	Mar	Moo	Jup	Plu	Mer	Sat	Sun	Nep	S.N	Ven	Ura	Mar	Moo	Jup	Plu	Mer	Sat	Sun	Nep
2.23	5.48	15.15	18.74	19.54	22.95	23.52	23.80	26.38	27.27	27.71	2.23	5.48	15.15	18.74	19.54	22.95	23.52	23.80	26.38	27.27	27.71
Lib	Tau	Leo	Vir	Ari	Lib	Aqu	Tau	Ari	Tau	Lib	Ari	Tau	Leo	Vir	Ari	Lib	Aqu	Tau	Ari	Tau	Lib
				Grid		1									Grid		2				
Mar	Sat	Jup	Sun	Nep	Plu	N.N	Ven	Moo	Ura	Mer	Mar	Sat	Jup	Sun	Nep	Plu	S.N	Ven	Moo	Ura	Mer
2.36	11.80	12.52	13.93	14.16	20.71	26.75	27.08	27.75	28.60	29.18	2.36	11.80	12.52	13.93	14.16	20.71	26.75	27.08	27.75	28.60	29.18
Ari	Cap	Sag	Cap	Pis	Cap	Can	Sco	Sag	Ari	Sag	Ari	Cap	Sag	Cap	Pis	Cap	Cap	Sco	Sag	Ari	Sag

On **March 24, 2020**, the DOW soared 2,100 points, or the biggest jump in 80 years. For the past 24 hours transiting Venus has been 120-degs natal Mars or creating "positive" energy. This "positive" energy as you can clearly see is within 3.5-degs of transiting Jupiter and Pluto. Transiting Venus 120-degs of both transiting Jupiter and Pluto, and transiting Mars was within the 3.5-degs of a conjunction with transiting Jupiter and Pluto. Why Jupiter and Pluto and not Uranus and Saturn?

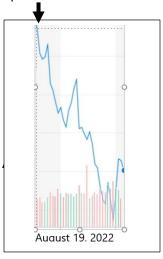
#### March 24, 2020

viaic	.11 24	+, ∠(	120				▼														
N.N	Ven	Ura	Mar	Moo	Jup	Plu	Mer	Sat	Sun	Nep	S.N	Ven	Ura	Mar	Moo	Jup	Plu	Mer	Sat	Sun	Nep
2.23	5.48	15.15	18.74	19.54	22.95	23.52	23.80	26.38	27.27	27.71	2.23	5.48	15.15	18.74	19.54	22.95	23.52	23.80	26.38	27.27	27.71
Lib	Tau	Leo	Vir	Ari	Lib	Aqu	Tau	Ari	Tau	Lib	Ari	Tau	Leo	Vir	Ari	Lib	Aqu	Tau	Ari	Tau	Lib
				Grid		1									Grid		2				
Sat	N.N	Sun	Ura	Mer	Moo	Nep	Ven	Jup	Plu	Mar	Sat	S.N	Sun	Ura	Mer	Moo	Nep	Ven	Jup	Plu	Mar
0.18	3.63	4.41	4.77	6.67	6.69	19.00	20.41	23.41	24.74	25.68	0.18	3.63	4.41	4.77	6.67	6.69	19.00	20.41	23.41	24.74	25.68
Aqu	Can	Ari	Tau	Pis	Ari	Pis	Tau	Cap	Cap	Cap	Aqu	Cap	Ari	Tau	Pis	Ari	Pis	Tau	Cap	Cap	Cap

When the NYSE began <u>natal Jupiter was 120-degs to natal Pluto</u> clearly indicating a system of financial benefits.

les.						<b>*</b>															
N.N	Ven	Ura	Mar	Moo	Jup	Plu	Mer	Sat	Sun	Nep	S.N	Ven	Ura	Mar	Moo	Jup	Plu	Mer	Sat	Sun	Nep
2.23	5.48	15.15	18.74	19.54	22.95	23.52	23.80	26.38	27.27	27.71	2.23	5.48	15.15	18.74	19.54	22.95	23.52	23.80	26.38	27.27	27.71
Lib	Tau	Leo	Vir	Ari	Lib	Aqu	Tau	Ari	Tau	Lib	Ari	Tau	Leo	Vir	Ari	Lib	Aqu	Tau	Ari	Tau	Lib
				Grid	,	1									Grid		2				
Sat	N.N	Sun	Ura	Mer	Moo	Nep	Ven	Jup	Plu	Mar	Sat	S.N	Sun	Ura	Mer	Moo	Nep	Ven	Jup	Plu	Mar
0.18	3.63	4.41	4.77	6.67	6.69	19.00	20.41	23.41	24.74	25.68	0.18	3.63	4.41	4.77	6.67	6.69	19.00	20.41	23.41	24.74	25.68
Aqu	Can	Ari	Tau	Pis	Ari	Pis	Tau	Cap	Cap	Cap	Aqu	Cap	Ari	Tau	Pis	Ari	Pis	Tau	Cap	Cap	Cap

You now have a <u>general idea</u> of how this operates. Let's move forward to the present time and answer some more questions about the Stock Market; which will help you determine the extreme ups and downs.



On August 19, 2022, you can clearly see the Stock Market begins another dip down from 34,152 until September 26, 2022 where the market was at 29,422. Let's look why this occurred using the Kerry Theory and math. On August 19<sup>th</sup>, (see below), transiting Sun was within 3.5-degs of a 90-degree orb of natal Mercury (see below), and transiting Sun was within 3.5-degs of a 90-degree orb of transiting Mars. This gives you "negative" energy; you will be examining only the QUAD side.

Here the energy flow has turned "negative," you need only ask yourself <u>which inner planets</u> are supplying the "negative" energy to what outer planet on the QUAD side. Here both transiting Sun and natal Mercury are 90 and 180-degs to natal Pluto.

Aug	ust	19, 2	2022	) -														<b>+</b>			
N.N	Ven	Ura	Mar	Moo	Jup	Plu	Mer	Sat	Sun	Nep	S.N	Ven	Ura	Mar	Моо	Jup	Plu	Mer	Sat	Sun	Nep
2.23	5.48	15.15	18.74	19.54	22.95	23.52	23.80	26.38	27.27	27.71	2.23	5.48	15.15	18.74	19.54	22.95	23.52	23.80	26.38	27.27	27.71
Lib	Tau	Leo	Vir	Ari	Lib	Aqu	Tau	Ari	Tau	Lib	Ari	Tau	Leo	Vir	Ari	Lib	Aqu	Tau	Ari	Tau	Lib
				Grid		1									Grid		2				
Moo	Jup	Ven	N.N	Ura	Sat	Mer	Nep	Sun	Plu	Mar	Moo	Jup	Ven	S.N	Ura	Sat	Mer	Nep	Sun	Plu	Mar
1.21	7.95	9.59	17.17	18.91	21.53	22.62	24.77	26.60	26.67	29.57	1.21	7.95	9.59	17.17	18.91	21.53	22.62	24.77	26.60	26.67	29.57
Gem	Ari	Leo	Tau	Tau	Aqu	Vir	Pis	Leo	Cap	Tau	Gem	Ari	Leo	Sco	Tau	Aqu	Vir	Pis	Leo	Cap	Tau
							A:				We-	1//						₩.	4		<b>A</b>

Following the Sun "negative" Mars alignment, which lasts until September 4, or a Saturday, then at the opening bell on Monday, you see transiting Mercury 120-degs transiting Mars or "positive" energy. Natal Mars is 120-degs transiting Uranus. Remember only one inner planet must be within 3.5-degs and as you can see transiting Sun is a bit over the 3.5-degs but also moving to the 120-degree orb. The positioning of the transiting Sun is also a clue that this aspect will only be getting stronger as the Sun moves closer to transiting Uranus.

,			_★																		
N.N	Ven	Ura.	Mar	Moo	Jup	Plu	Mer	Sat	Sun	Nep	S.N	Ven	Ura.	Mar	Moo	Jup	Plu	Mer	Sat	Sun	Nep
2.23	5.48	15.15	18.74	19.54	22.95	23.52	23.80	26.38	27.27	27.71	2.23	5.48	15.15	18.74	19.54	22.95	23.52	23.80	26.38	27.27	27.71
Lib	Tau	Leo	Vir	Ari	Lib	Aqu	Tau	Ari	Tau	Lib	Ari	Tau	Leo	Vir	Ari	Lib	Aqu	Tau	Ari	Tau	Lib
				Grid		1									Grid		2				
Ven	Jup	Mer	Mar	Sun	N.N	Ura	Sat	Moo	Nep	Plu	Ven	Jup	Mer	Mar	Sun	S.N	Ura	Sat	Moo	Nep	Plu
1.77	6.27	8.32	9.49	13.99	15.46	18.85	20.26	21.96	24.31	26.36	1.77	6.27	8.32	9.49	13.99	15.46	18.85	20.26	21.96	24.31	26.36
Vir	Ari	Lib	Gem	Vir	Tau	Tau	Aqu	Cap	Pis	Cap	Vir	Ari	Lib	Gem	Vir	Sco	Tau	Aqu	Cap	Pis	Cap
				_							M.										

The market went up each day until September 12, then on the 13th the market went dramatically down. Was it due to President Biden talking about the possible rail strike but assured it would be averted, or the Ukrainian forces driving Russians to the border, or Blue Origin's New Shepard rocket failed just minutes after launch, or Queen Elizabeth's death and coffin procession taking place? What made the NYSE change direction?

Could it be possible the transiting Sun's position at 20 **Virgo** at the opening bell of the NYSE, and natal Mars was 18 **Virgo**, within 3.5-degs and both a 180-degs orb of transiting Neptune? Transiting Neptune in Pisces and remember the significance of Gemini, Virgo, Sagittarius and Pisces, as it relates to the natal "negative" side of the NYSE.

Sept	emb	oer î	13, 2	022										<b>+</b>							
N.N	Ven	Ura	Mar	Moo	Jup	Plu	Mer	Sat	Sun	Nep	S.N	Ven	Ura	Mar	Moo	Jup	Plu	Mer	Sat	Sun	Nep
2.23	5.48	15.15	18.74	19.54	22.95	23.52	23.80	26.38	27.27	27.71	2.23	5.48	15.15	18.74	19.54	22.95	23.52	23.80	26.38	27.27	27.71
Lib	Tau	Leo	Vir	Ari	Lib	Aqu	Tau	Ari	Tau	Lib	Ari	Tau	Leo	Vir	Ari	Lib	Aqu	Tau	Ari	Tau	Lib
				Grid		1									Grid		2				
Moo	Jup	Mer	Ven	Mar	N.N	Ura	Sat	Sun	Nep	Plu	Moo	Jup	Mer	Ven	Mar	S.N	Ura	Sat	Sun	Nep	Plu
1.56	5.43	8.29	10.44	12.92	14.65	18.76	19.83	20.79	24.12	26.27	1.56	5.43	8.29	10.44	12.92	14.65	18.76	19.83	20.79	24.12	26.27
Tau	Ari	Lib	Vir	Gem	Tau	Tau	Aqu	Vir	Pis	Cap	Tau	Ari	Lib	Vir	Gem	Sco	Tau	Aqu	∀ir	Pis	Cap
							-	i.	-	,,		70								$\overline{}$	

Neptune when "negative" always in some way the senses are compromised, unrealistic, or unreliable. There always seems to be an unknown threat lurking. Neptune rules drugs, medicines, painkillers, and alcohol etc., because they affect the senses. Nothing is understood or makes sense during a time frame when Neptune is influencing the populations. That is what is occurring happening right now. Did you notice that President Biden pardoned some people in prison that

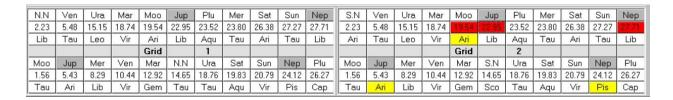
"broke the law" and went to prison for selling marijuana on October 6, 2022? This just creates **more confusion** and unrest among the population. President Biden only pardoned federal offenders and expunged their records. Low level (those that maybe were arrested with just 1 oz of pot etc.), or hundreds of thousands of people still remain behind bars. What about those that served their time but a conviction is still on their records which hurts employment and other opportunities. Some are benefited and others are not for the same offense. This is what Neptune brings when it has a "negative" influence.

Just how strong is this particular aspect? Looking below as transiting Neptune just begins to enter the SIGN of Pisces/**Aries** it will be in the same SIGN as the natal Moon, and you already know the natal Moon is 180-degs natal Neptune in the NYSE.

# September 13, 2022

N.N	Ven	Ura	Mar	Моо	Jup	Plu	Mer	Sat	Sun	Nep	S.N	Ven	Ura	Mar	Moo	Jup	Plu	Mer	Sat	Sun	Nep
2.23	5.48	15.15	18.74	19.54	22.95	23.52	23.80	26.38	27.27	27.71	2.23	5.48	15.15	18.74	19.54	22.95	23.52	23.80	26.38	27.27	27.71
Lib	Tau	Leo	Vir	Ari	Lib	Aqu	Tau	Ari	Tau	Lib	Ari	Tau	Leo	Vir	Ari	Lib	Aqu	Tau	Ari	Tau	Lib
				Grid		1									Grid		2				
Moo	Jup	Mer	Ven	Mar	N.N	Ura	Sat	Sun	Nep	Plu	Moo	Jup	Mer	Ven	Mar	S.N	Ura	Sat	Sun	Nep	Plu
1.56	5.43	8.29	10.44	12.92	14.65	18.76	19.83	20.79	24.12	26.27	1.56	5.43	8.29	10.44	12.92	14.65	18.76	19.83	20.79	24.12	26.27
Tau	Ari	Lib	Vir	Gem	Tau	Tau	Aqu	Vir	Pis	Cap	Tau	Ari	Lib	Vir	Gem	Sco	Tau	Aqu	Vir	Pis	Cap

Transiting Jupiter is presently in the SIGN of Aries, and in the same SIGN as the natal Moon and in the natal chart of the NYSE the Moon is 180-degs to natal Jupiter and within the 3.5-degs. Almost all of the ingredients for a disaster but notice that Saturn in Taurus is not joining; but it will from it arrives in Gemini!



On September 28, 2022, the pattern changes. However, I believe the influence started on Sunday 27<sup>th</sup> and just carried over to Monday. Transiting Mars would have been 120-degs transiting Moon, (positive energy), and natal Mars is 120-degs transiting Uranus, and transiting Moon 120-degs transiting Saturn.

### September 28, 2022- **Dow up 548.00**

			- 1																		
N.N	Ven	Ura	Mar	Moo	Jup	Plu	Mer	Sat	Sun	Nep	S.N	Ven	Ura	Mar	Моо	Jup	Plu	Mer	Sat	Sun	Nep
2.23	5.48	15.15	18.74	19.54	22.95	23.52	23.80	26.38	27.27	27.71	2.23	5.48	15.15	18.74	19.54	22.95	23.52	23.80	26.38	27.27	27.71
Lib	Tau	Leo	Vir	Ari	Lib	Aqu	Tau	Ari	Tau	Lib	Ari	Tau	Leo	Vir	Ari	Lib	Aqu	Tau	Ari	Tau	Lib
				Grid		1									Grid		2				3 69
Jup	Sun	N.N	Ura	Mar	Sat	Moo	Nep	Plu	Mer	Ven	Jup	Sun	S.N	Ura.	Mar	Sat	Moo	Nep	Plu	Mer	Ven
3.63	4.14	13.84	18.47	18.74	19.14	20.67	23.74	26.15	26.36	27.44	3.63	4.14	13.84	18.47	18.74	19.14	20.67	23.74	26.15	26.36	27.44
Ari	Lib	Tau	Tau	Gem	Aqu	Lib	Pis	Cap	Vir	Vir	Ari	Lib	Sco	Tau	Gem	Aqu	Lib	Pis	Cap	Vir	Vir



**September 29-30, 2022** - Which complex is operating? Are you getting good enough to determine the answer? TRIP side transiting Mercury (retrograde) 120-degs natal Sun or the QUAD side transiting Moon 180-degs natal Mercury? This brings us up to the end of the month, and I wanted you to see this can be complicated at times, and that you must look closely to see the correct answer.

### September 29, 2022

N.N	Ven	Ura	Mar	Moo	Jup	Plu	Mer	Sat	Sun	Nep	S.N	Ven	Ura.	Mar	Moo	Jup	Plu	Mer	Sat	Sun	Nep
2.23	5.48	15.15	18.74	19.54	22.95	23.52	23.80	26.38	27.27	27.71	2.23	5.48	15.15	18.74	19.54	22.95	23.52	23.80	26.38	27.27	27.71
Lib	Tau	Leo	Vir	Ari	Lib	Aqu	Tau	Ari	Tau	Lib	Ari	Tau	Leo	Vir	Ari	Lib	Aqu	Tau	Ari	Tau	Lib
				Grid		1									Grid		2				
Ven	Jup	Sun	N.N	Ura	Sat	Mar	Moo	Nep	Mer	Plu	Ven	Jup	Sun	S.N	Ura	Sat	Mar	Moo	Nep	Mer	Plu
0.35	3.32	6.43	13.80	18.40	19.05	19.59	22.22	23.68	24.86	26.14	0.35	3.32	6.43	13.80	18.40	19.05	19.59	22.22	23.68	24.86	26.14
Lib	Ari	Lib	Tau	Tau	Aqu	Gem	Sco	Pis	Vir	Cap	Lib	Ari	Lib	Sco	Tau	Aqu	Gem	Sco	Pis	Vir	Cap

On the TRIP side, the only planet that transiting Mercury could possibly be aspecting beneficially is transiting Pluto but of course this will not operate because natal Mercury is 90-degs natal Pluto. On the QUAD side, transiting Moon 180-degs natal Mercury and two things would be occurring; transiting Moon 90-degs transiting Saturn, they are both in the natal chart in the same SIGN. Transiting Moon and natal Mercury are both "negative" 90 and 180-degs natal Pluto, natal Mercury is "negative" to natal Pluto. You can think of this as a river flowing firming in one direction (and comparing this to the natal chart original testimony). It would take a massive block to stop the natural flow.

# September 28, 2022

N.N	Ven	Ura	Mar	Moo	Jup	Plu	Mer	Sat	Sun	Nep	S.N	Ven	Ura	Mar	Moo	Jup	Plu	Mer	Sat	Sun	Nep
2.23	5.48	15.15	18.74	19.54	22.95	23.52	23.80	26.38	27.27	27.71	2.23	5.48	15.15	18.74	19.54	22.95	23.52	23.80	26.38	27.27	27.71
Lib	Tau	Leo	Vir	Ari	Lib	Aqu	Tau	Ari	Tau	Lib	Ari	Tau	Leo	Vir	Ari	Lib	Aqu	Tau	Ari	Tau	Lib
				Grid	1	1			1	9		7			Grid		2				
				unu											Gnu		2				
Ven	Jup	Sun	N.N	Ura	Sat	Mar	Moo	Nep	Mer	Plu	Ven	Jup	Sun	S.N	Ura	Sat	Mar	Moo	Nep	Mer	Plu
Ven 0.35	Jup 3.32	Sun 6.43	N.N 13.80		Sat 19.05	Mar 19.59	Moo 22.22	Nep 23.68	Mer 24.86	Plu 26.14	Ven 0.35	Jup 3.32	Sun 6.43	S.N 13.80	100000000000000000000000000000000000000	Sat 19.05	Mar 19.59	Moo 22.22	Nep 23.68	Mer 24.86	Plu 26.14

Right now, as of this writing, without any question with the positioning of the planet Neptune, the market will not be following any logic. The Plunge Protection Team will jump in, as it has in the past, to curb panic selling and with all of the devices they have at hand it might just keep the swings up after each down over the next 2 years.

History has clearly shown us the weakness of the stock market and the <u>next severe time frame</u> <u>is September 3, 2024</u> right before the next Presidential Election. You've seen the patterns and studied history. With what is coming down the pike, the stock market as you know it might completely close down.

#### Pattern 1

#### September 3, 2024 N.N Ven Ura Mar Moo Jup S.N Moo Jup Plu Mer Sat Sun Nep Ven Ura Mar Plu Mer Sat Sun Nep 2.23 5.45 15.15 18.74 19.28 22.95 23.52 23.81 27.25 27.71 2.23 5.45 15.15 19.28 22.95 23.52 27.25 27.71 26.37 23.81 26.37 Lib Tau Leo Ari Lib Tau Ari Tau Lib Ari Tau Leo Ari Lib Aau Tau Ari Tau Lib Aau Grid 1 Grid 2 Moo Jup Nep Ven N.N Mer Ura Mar Plu Ven S.N Sun Sat Moo Mer Ura Nep Mar 6.68 11.58 16.38 17.32 19.32 23.66 27.26 29.26 29.97 618 6.68 11.58 16.38 23.66 27.26 29.26 29.97 618 28.99 28 99

#### Pattern 2

# September 3, 2024





#### Pattern 3 September 3, 2024 N.N Ven Ura Jup Ven Ura Mar Moo Moo Plu Mer Sat Sun Nep S.N Jup Plu Mer Sat 2.23 5.45 15.15 18.74 19.28 23.52 26.37 27.25 2.23 15.15 19.28 23.81 27.25 22.95 23.81 27.71 5.45 22.95 23.52 Tau Ari Leo Lib Aqu Tau Tau Leo Aqu Grid Grid 2 Moo Nep Sat Ven N.N Sun Moo Jup Mer Ura Nep Mar Plu Ven S.N Sun Sat Mer Ura Mar Plu 6.68 11.58 16.38 17.32 19.32 23.66 27.26 28.99 29.26 29.97 6.18 6.68 11.58 23.66 27.26 28.99 29.26 Pis Vir Gem Pis Vir Vir Gem Tau Pis Gem Lib Lib Vir Tau Gem Pattern 4 September 3, 2024 S.N. Mar Moo Jup Plu Jup 15.15 5.45 15.15 18.74 19.28 22.95 23.52 23.81 26.37 27.25 27.71 2.23 5.45 23.52 23.81 27.25 Lib Tau Leo Vir Ari Lib Aqu Tau Ari Tau Lib Ari Tau Ari Aqu Tau Tau Lib Leo Grid Grid 2 Sat NN Sun Sat Moo Jup Mer Ura Nep Mar Plu Ven SN Sun Moo Mer Ura Nep Mar Plu 6.18 | 6.68 | 11.58 | 16.38 | 17.32 | 19.32 | 23.66 27.26 28.99 29.26 29.97 6.68 11.58 23.66 27.26 28.99 29.26 29.97 Pis Vir Pis Vir Gem Leo Gem | Cap Vir Vir Gem Leo Tau Pis Gem Lib Lib Tau

With the slow-moving Neptune now positioned in place everything might appear to be artificial, certainly unbelievable. As I am about to post this new forecast on my website, I see the NYSE gained almost 1,000 points yesterday (October 13, 2022) while high inflation hits Americans; gas prices are climbing at the pumps, countries are buying radiation pills as the war with Ukraine escalates; not the signs you would expected to see the stock market take off. This is the chart for October 13, 2022 below. The positioning of transiting Sun 120-degs transiting Mars "positive energy" is occurring. You can see natal Mars 120-degs transiting Uranus, and transiting Sun 120-degs transiting Saturn.

#### October 13, 2022



Look at October 14, 2022 below, and you can see that Venus/Sun are in conjunction in Libra or 180-degs natal Moon "negative" energy.

#### October 14, 2022



The Stock Market is not an investment institution for the American public any longer to save for retirement etc.; it is a gambling establishment. America does not realize the music has stopped playing, the fat lady has sung; anyone with any logic or commonsense knows the US economy does not change 5% in one day; what caused the stock market to suddenly surge was manipulation. Was this Plunge Protection by the Feds in play on October 13, 2022?